



3DF AIRFIT LITE SHOULDER TEE

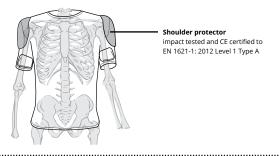




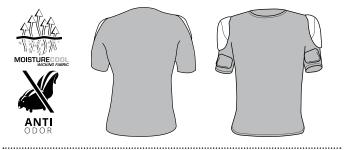


GB|2 D|8 IT|12 FR|16
ES|20 BP|24 NL|28 SV|32 JP|36
READ BEFORE USE LIRE AVANT UTILISATION

PROTECTION | LA PROTECTION



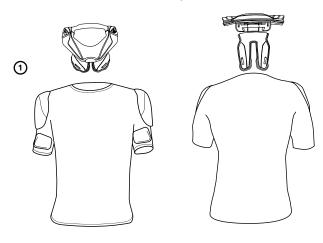
ANTI-ODOR MOISTUREWICKING | ANTI-ODEUR ÉVACUATION DE L'HUMIDITÉ

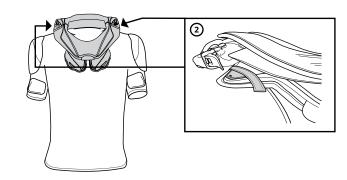


MAXIMUM VENTILATION | VENTILATION MAXIMALE



NECK BRACE READY | MINERVE PRÊT







Leatt® Corporation's personal protective equipment is not designed or intended to protect a wearer against serious bodily injuries caused by hard collisions or crashes. Protective equipment such as stone shields offer protection only against lofted stones or debris. Protective equipment such as back or lumbar protectors do not protect against spinal injury. No protective equipment can protect the wearer from all foreseeable impacts.

Testing and Approval

Leatt® protectors have been tested against the manufacturer's specifications and EC Type-Examination certification has been issued by SATRA Technology Centre, Kettering, UK; Notified Body No. 0321. The protectors are CE marked to denote compliance with the EU Personal Protective Equipment Regulation 2016/425.

The following European Standards have been used in the evaluation of this product:

- EN 1621-1:2012 "Motorcyclists' protective clothing against mechanical impact Part 1: Motorcyclists' limb ioint impact protectors."
- EN 13688:2013 "Protective clothing General requirements"

Note 1: The inclusion of CE approved armor within this garment does not imply that the whole garment is CE approved.

Protection provided

Protector CE certified to PPE Regulation 2016/425

Shoulder conforms to Type A Level 1 requirements of EN 1621-1:2012

Leatt® protector Type A Shoulder protectors have been tested to EN1621-1:2012 and recorded a mean transmitted force of below 35kN from a 50 Joule impact (Level 1).

Use

Products meeting the requirements of the technical specifications listed above are intended to reduce the severity or incidence of soft tissue injuries such as bruising, contusions, cuts and abrasions during off-road motorcycling and biking activities, such as Moto-X. Enduro. Downhill MTB. BMX and Adventure Sports.

- Products meeting the requirements of the technical specifications may reduce the severity and/or incidence of some more serious injuries such as minor fractures.
- Products meeting the requirements of the technical specifications cannot significantly mitigate against
 major injuries, such as serious fractures resulting from extreme impact forces or torsion/flexion/bending/
 crushing injuries and neurological spinal injuries. Currently available materials and technology do not allow
 this level of protection to be attained in products which would be acceptable to wear and which would
 allow physical activities to be conducted and completed satisfactorily.

Protection dimension

The following illustrations demonstrate the dimensions of the zones of protection relative to the coverage provided by the whole product.



Size range

3DF Protectors are available in the following sizes [cm]:
Use the following pictogram

to identify the measurements provided.



	Size	S/M	L/XL	XXL
	Height	160-172	172-184	184-196
	Chest	81-90	91-110	111-125
	Torso	46-50	51-54	55-59

Positioning of Leatt® protection range

No single size of body protection can accommodate all body dimensions because of variation in height and shape. In addition, Leatt[®] impact protectors can only provide the maximum achievable level of protection when they are correctly positioned and adequately secured on the wearer. Where fitted, the back, chest and limb impact protector components are in fixed positions within the Body Vest and Body Protector, which should always be of a snug fit to the body. In particular users should avoid choosing too big a protector because of the potential of interference with the helmet that, should it occur, can result in a dangerous riding condition. If the primary impact protector components do not correctly fit and cover the following areas, an alternative size may be required:

Shoulder protectors: Position from halfway between the shoulder point and neck, down onto the upper arm; symmetrically, or biased to the front to give more frontal protection.

Adjustment

Unfasten the waist straps and place the Leatt[®] Protector over your head, ensuring that it is in the correct orientation with the shorter chest plate to the front. Loop the straps into the locks molded into each side of the protector and adjust the straps to a snug fit. When correctly-adjusted and worn with the user's safety helmet and a Leatt[®] Brace, the protector should allow the full range of normal head and neck movements (i.e.: looking up, looking down and looking side-to-side, such as when performing an over-the-shoulder check); the protector, Leatt[®] Brace and the helmet only coming into contact with each other as the full range of normal movement is reached. With your Leatt[®] protectors in place, check that you are able to.

Marking and labeling

The following diagrams provide important information about this product and the protection it provides.



The "CE" mark denotes compliance with the health and safety requirements of Annex II of the European Personal Protective Equipment Regulation 2016/425.



The recommendation to read the manufacturer's instructions contained in this booklet



Denotes that the product is or incorporates a shoulder protector ("S-Type A") which meets level 1 of European Standard EN 1621-1:2012

Cleaning

Always follow the washing instructions printed on the label attached to the garments, since when alternative fabrics with specific performance characteristics are used, washing instructions may differ. Touch-and-close fastenings, where fitted, can be cleared of debris using a nail brush. If the protector components have become soiled in use, wipe the surface with a damp cloth. Use a soft brush, damped in water, to clean the perforations in the components. Only use tap water. Never use cleaners or detergents, or launder the protector, the product will be damaged by the cleaning process and chemicals and the level of protection provided sevely reduced.

Common substances applied to this product (solvent, cleaners, hair tonics, etc.) can cause damage that may be invisible to the user and compromise the effectiveness/safety of your Leatt® product. If in any doubt, please contact the manufacturer before cleaning or laundering your protector. Always refer to the material content label on the Leatt® product. None of the materials used in the construction of the product are known to contain anything that is harmful or might cause an allergic reaction or be dangerous to health.













Storage and transportation

Place the Leatt® product on a clean, dry surface and store in a dry, well-ventilated environment away from direct sunlight and extreme temperature. Do not place heavy objects on top of Leatt® product as this can damage the fabrics and plastic materials. The protection provided by your Leatt® product should not be affected by non-extreme ambient temperature and weather conditions.

Maintenance and obsolescence

For maximum performance, the Leatt[®] product must be inspected prior to each use. Stop using the protector if any components show signs of damage or are worn, cracked, and/or deformed, or if the inside padding has deteriorated. Leatt[®] Corporation recommends that the Leatt[®] product is replaced every three (3) years under normal use conditions. Should you experience a collision or if the Leatt[®] product or any component shows any signs of damage, cracking, deformity and/or the inside padding is deteriorating, return the product to the seller for inspection or destroy and replace it. Please dispose of it in an environmentally-friendly manner. Do not drill holes, paint, cut, heat, bend, apply decals or stickers, or make any other modifications to the elbow guard. Doing so may compromise the effectiveness and safety of your Leatt[®] product.

Use with other Personal Protective Equipment

Leatt® protectors form part of a protective equipment ensemble available for use by participants in off-road motorcycling and downhill biking activities. Additional PPE, which it is recommended should be worn during off-road motorcycling and downhill biking activities, includes clothing conforming to EN 13595-1:2002, where applicable to the riding environment (may not be suitable for off-road motorcycling or downhill cycling) or other suitable clothing providing full coverage to the body, arms and legs; impact protectors conforming to EN 1621-1:2012 (where not already a component of your Leatt® protector or other motorcycle clothing); gloves conforming to EN 13594:2002; boots conforming to EN 13634:2010. Always perform any motor sport activity with caution and use/wear appropriate safety equipment.

Contact details

Head Office:

No 12, Kiepersol Crescent, Atlas Gardens, Contermanskloof, Durbanville, 7550,

Cape Town, South Africa

Tel: +27 21 557 7257 | Fax: +27 21 557 7381

Email: info@leatt.com | Website: www.leatt.com

Postal Address:

Suite 109, Private Bag X3, Bloubergrant, 7443, South Africa

USA:

Tel: 661 287 9258 | Toll Free: 1.800.691.3314 | Fax: 661 287 9688

Europe:

Email: Leatt-EU-contact@leatt.com

WARRANTY

Your Leatt[®] product is warranted to be free of defects in materials or manufacturing for one year from date of purchase. Your Leatt[®] product may break under certain conditions of use, so damage caused by accidents, falls, abuse or misuse is not covered by this limited warranty.

To make a warranty claim, go to www.leatt.com or send an email to warranty@leatt.com.

LEATT[®] CORPORATION EXPRESSLY DISCLAIMS ALL OTHER WARRANTIES, EXPRESS OR IMPLIED, INCLUDING THE WARRANTIES OF MERCHANTABILITY AND FITNESS FOR A PARTICULAR PURPOSE.